Registering for repeats

You must register for all subjects you have failed, including final exams, placement/internship, 100% CA, practical's, projects etc. to ensure the results can be processed. The cost for repeating is €50 regardless of how many modules you need to repeat.

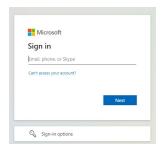
We strongly recommend that you complete this process on a Laptop / Desktop PC.

Step 1.

Go to https://ssb.dkit.ie/StudentSelfService/

Step 2.

Sign in with your student email address i.e. D00123456@student.dkit.ie



Step 3.

Enter your DkIT user name i.e. D00123456@student.dkit.ie and password (the same one you use to access Moodle / Email)



Step 4.

Select View Grades

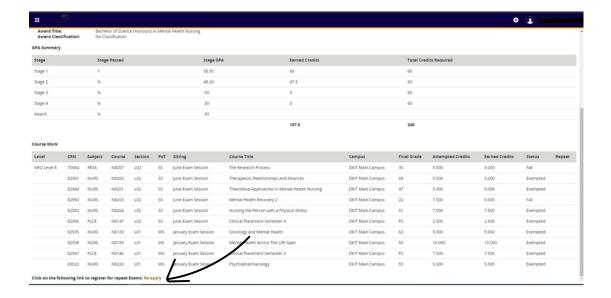
Step 5.

Select relevant term



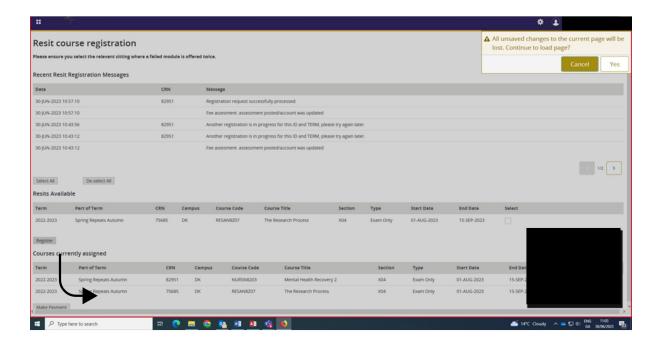
Step 6.

Scroll to the bottom of the page and click on the re-apply link,



Step 7.

Under the heading Resits Available select the modules that you wish to repeat. If there are multiple options available for the same module ensure you select the corresponding module you that initially completed the examination in. For instance if you need to repeat an examination failed in May (Spring) select Spring Repeats Autumn. If you need to repeat an examination failed in January (Winter) select Winter Repeats Autumn. Then select **Register.** Your repeats are now listed under Courses currently assigned.



Step 8.

Select make payment. Select **Yes** in the pop up message to continue to the payment page.

IMPORTANT NOTE:

If you do not select Register and Make Payment during the same session, you will not be able to make your fee payment via this page if you access it at a later date. In this instance fees can be paid via the Account Information page on the main page of Student Self Service.

